



Transistor Can SPDT Dry Circuit to 1 Amp

SPECIFICATIONS

GENERAL

PERFORMANCE

Contact Rating (Note 1)

Resistive	1 Amp @ 28 VDC
Low Level	10-50 μA @ 10-50 mv DC
	or peak AC (Note 4)
Life	100,000 operations minimum
	@ 1 amp load, 125°C
Pull In Power	100 mw approx.
Operate/Release Time	4 ms max, excluding
bou	ince time at nominal coil voltage
Contact Bounce Time	2 ms max @ 1 Amp
	28 VDC contact load
Contact Resistance	
Before Life	0.050 Ohms max @ 1 Amp
	and 6 VDC
After Life	0.100 Ohms max @ 1 Amp
	and 6 VDC

ENVIRONMENTAL

Temperature Range	65°C to +125°C
Vibration (Note 2)	
,	20 G's 38 - 2,000 Hz
Shock (Operating) (Note 2)	50 G's 11 ms

ELECTRICAL CHARACTERISTICS

Duty Cycle	Continuous
Insulation Resistance	
	10,000 megohms @ 500V 25°C
	1 000 megohms @ 500V 125°C

Dielectric Strength:

Sea Level:	
Contact to Case	500 VRMS
Contact to Coil	500 VRMS
Coil to Case	500 VRMS
Across Open Contacts	300 VRMS
70,000 Feet	
All points	250 VRMS

Notes

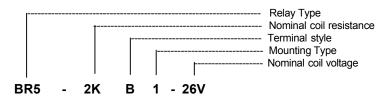
- 1. For case grounded loads and other ratings, consult the factory.
- 2. For applications requiring other shock and vibration levels, consult the factory.
- 3. For other ratings consult the factory.
- 4. Relay contacts which have switched high level currents are no longer suitable for switching low level loads.

April 2015 Rev. 3 www.microsemi.com
© 2015 Microsemi Corporation



COIL DATA

MODEL BR5 PART NUMBER	BR5-500()()-12V	BR5-1K()()-18V	BR5-2K()()-26V
NOMINAL COIL VOLTAGE	12 VDC	18 VDC	26 VDC
MAXIMUM COIL VOLTAGE	14.8 VDC	22 VDC	32 VDC
PULL IN VOLTAGE (MAX @ +125°C)	9.5 VDC	14 VDC	18 VDC
PULL IN VOLTAGE (MAX)	6.7 VDC	9.5 VDC	13 VDC
DROP OUT VOLTAGE (MIN)	0.67 VDC	0.95 VDC	1.3 VDC
COIL RESISTANCE ± 10% @ 25°C	500 OHMS	1K OHMS	2K OHMS

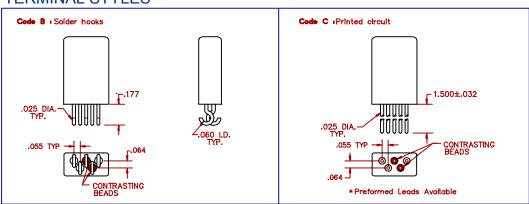


SCHEMATIC

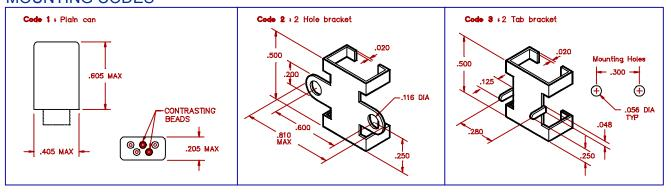
TERMINAL VIEW



TERMINAL STYLES



MOUNTING CODES



GENERAL NOTES

- Unless otherwise specified, all tests made at nominal coil voltages, @ 25°C.
- For special coil variations, switching configurations, terminals styles and mounting types, consult the factory.
- Unless otherwise specified, tolerances on decimal dimensions are \pm .010".
- Specifications contained herein are subject to change without notice.



Microsemi Corporate Headquarters One Enterprise, Aliso Viejo, CA 92656 USA

Within the USA: +1 (800) 713-4113 Outside the USA: +1 (949) 380-6100 Sales: +1 (949) 380-6136

Fax: +1 (949) 215-4996

E-mail: sales.support@microsemi.com

© 2015 Microsemi Corporation. All rights reserved. Microsemi and the Microsemi logo are trademarks of Microsemi Corporation. All other trademarks and service marks are the property of their respective owners.

Microsemi Corporation (Nasdaq: MSCC) offers a comprehensive portfolio of semiconductor and system solutions for communications, defense & security, aerospace and industrial markets. Products include high-performance and radiation-hardened analog mixed-signal integrated circuits, FPGAs, SoCs and ASICs; power management products; timing and synchronization devices and precise time solutions, setting the world's standard for time; voice processing devices; RF solutions; discrete components; security technologies and scalable anti-tamper products; Power-over-Ethernet ICs and midspans; as well as custom design capabilities and services. Microsemi is headquartered in Aliso Viejo, Calif., and has approximately 3,400 employees globally. Learn more at www.microsemi.com.

Microsemi makes no warranty, representation, or guarantee regarding the information contained herein or the suitability of its products and services for any particular purpose, nor does Microsemi assume any liability whatsoever arising out of the application or use of any product or circuit. The products sold hereunder and any other products sold by Microsemi have been subject to limited testing and should not be used in conjunction with mission-critical equipment or applications. Any performance specifications are believed to be reliable but are not verified, and Buyer must conduct and complete all performance and other testing of the products, alone and together with, or installed in, any end-products. Buyer shall not rely on any data and performance specifications or parameters provided by Microsemi. It is the Buyer's responsibility to independently determine suitability of any products and to test and verify the same. The information provided by Microsemi hereunder is provided "as is, where is" and with all faults, and the entire risk associated with such information is entirely with the Buyer. Microsemi does not grant, explicitly or implicitly, to any party any patent rights, licenses, or any other IP rights, whether with regard to such information itself or anything described by such information. Information provided in this document is proprietary to Microsemi, and Microsemi reserves the right to make any changes to the information in this document or to any products and services at any time without notice.

BR5-03/04.15